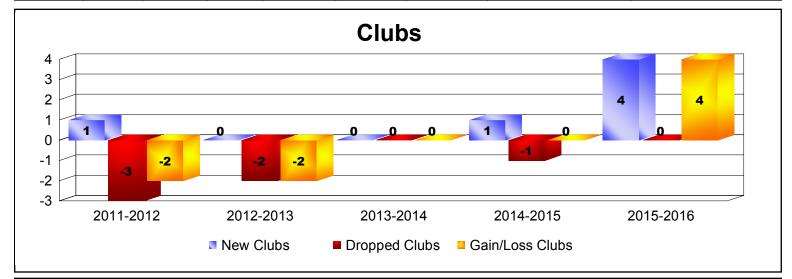
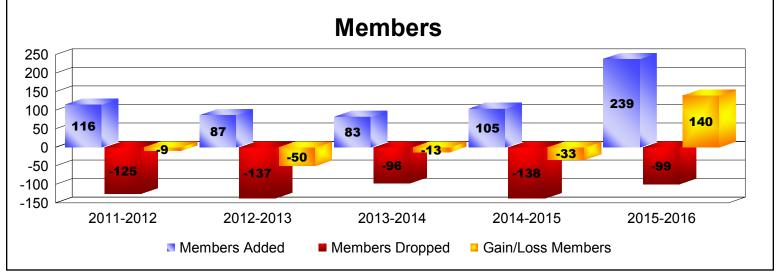
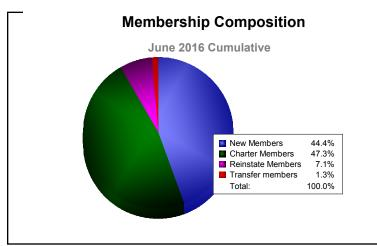
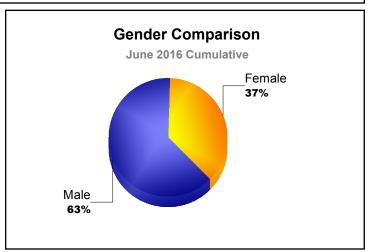
District 20 R1 As of June 2016 Cumulative

Year	New Clubs	Dropped Clubs	Gain/ Loss Clubs	New Members	Charter Members	Reinstate Members	Transfer Members	Total Member Added	Total Members Dropped	Gain/ Loss Members
2011-2012	1	-3	-2	93	20	3	0	116	-125	-9
2012-2013	0	-2	-2	63	0	18	6	87	-137	-50
2013-2014	0	0	0	75	0	2	6	83	-96	-13
2014-2015	1	-1	0	67	28	3	7	105	-138	-33
2015-2016	4	0	4	106	113	17	3	239	-99	140
Average	1	-1	0	81	32	9	4	126	-119	7









MBR0065 Page 1 of 1 9/15/2016 10:46:09AM